

Pets & Disasters: Sheltering Options in Mass Evacuations



SART Training Media



Pets & Disasters: Sheltering Options in Mass Evacuations Workbook

Prepared by: Laura Bevan, Director, the Humane Society of the United States, Southeast

Regional Office, Tallahassee

Jill Lancon, Director, Marion County Animal Center, Ocala

Chris Eversole, University of Florida, Gainesville

Carol J. Lehtola, Associate Professor, University of Florida, Gainesville

Copyright by Florida Department of Agriculture and Consumer Services

Published July 2006

SART Training Media are available for download from the Florida SART Web site <www.flsart.org>.

Contents

Introduction	5
Session Outline	5
Options for Community Planning for Pets & Disasters	6
Specific Learning Objectives	7
Learning Environment/Aids	7
Before the Workshop	7

About Florida SART

SART is a multiagency coordination group consisting of governmental and private entities dedicated to all-hazard disaster preparedness, planning, response, and recovery for the animal and agriculture sectors in the state of Florida.

SART operates at the local level through county SART organizations.

SART utilizes the skills and resources of many agencies, organizations and individuals with its multiagency coordination group structure.

SART supports the county, regional, and state emergency management efforts and incident management teams.

SART Mission

Empower Floridians through training and resource coordination to enhance all-hazard disaster planning and response for animals and agriculture.

SART Goals

- Promote the active engagement of each county coordinator who is responsible for animal and agricultural issues
- Provide assistance in the development and writing of county ESF-17 plans
- Promote the establishment of a county SART to work as a multiagency coordination group to support emergency management and incident management teams
- Provide training for all SART and animal and agriculture personnel
- Identify county resources available for an emergency or disaster
- Work to comply with the National Incident Management System (NIMS) document

Subject: Introduce participants to sheltering options for

pets in mass evacuations

Mission: Engage participants in initial planning for a

community-based approach to sheltering pets in

disasters

Specific Learning Objectives

During this meeting, participants will:

- Consider sheltering in previous disasters
- Review options for emergency shelters
- Explore other options such as foster care
- View the operation of a model shelter
- Join in planning for shelter improvements

Worksheet 1 County SART Organizational Meeting

Contact List

Planning for animals and agriculture in disasters is more effective when community involvement and support are strong. Below is a list of categories of groups to involve in a community plan for animals in disasters. Use this worksheet as you identify people to involve in a county SART.


,		
	Organizations	Key contacts
 High priority contacts Animal services Humane Society Emergency management Other animal groups and organizations 		
Social service organizations		
Government & educational institutions		
Key communicators		
Civic groups		
Businesses and health care providers		

Worksheet 2 Sheltering Options in Mass Evacuations

Organizing a Planning Meeting
When should a planning meeting be held?
How can attendance be promoted?
How can attendance be promoted?
What other preparation is needed for the meeting?
What opportunities should be pursued immediately?

Slides 1-3







Slides 4-6

Learning Objectives

- Review sheltering in previous disasters
- · Review options for emergency shelters
- · Explore other options such as foster care
- · View the operation of a model shelter
- · Join in planning for shelter improvements




Making the Connection

Animal issues are people issues

- Supporting people by taking care of what's important to them
- Not putting animals above people





Pet Owners ...

- Won't evacuate or delay evacuation if can't take animals
- Attempt to go home & retrieve pets
- Won't seek shelter if animal care unavailable



The same of			
0/	State Agricultural	Response	Tear

Slides 7-9








Slides 10-12



Options for Emergency Shelters

- People & pets in same room
- People & pets in separate spaces in same building
- Animal-only shelters
- Large animal/livestock facilities





11

People & Pets in Same Room

- Least labor-intensive
- Owners feed, exercise & clean up after pets
- Rules about keeping pets in crates, waste disposal & so on



Second :				_
0/	State	Agricultural	Response	Team

12

Slides 13-15

People & Pets in Same Room

Benefits

- Avoid separating people & pets
- Many pets do better with owners taking care of them



13

People & Pets in Same Room

Recommended procedures

- Tell people pets are allowed
- Direct people who are uncomfortable around animals or have allergy problems around animals to non-pet shelter



14

People & Pets in Same Building

- Owners in same building, but separate area
 - Still care for pets
- Somewhat labor-intensive
 - Owners not immediately available
- Used in many Florida counties during 2004 hurricanes



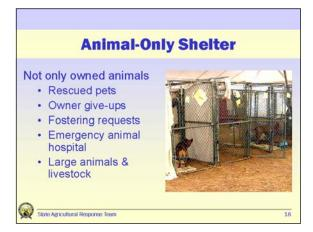
0	State	Agricultural	Response	Tear
erc.	24100	AS Icalian a	LACIO DO LIGO	1000

15

Slides 16-18







Slides 19-21

Discussion of Sheltering Options What are the current options? Which ones should be explored? State Agroultural Response Toum 19

Shelter Requirements Meet safety standards Conducive to housing animals Solid, non-porous floors Good ventilation Free of other obligations during declared emergencies

Potential Shelter Locations • Fairgrounds • Pastures • Ball fields • Schools (gyms) • Vacant stores • Warehouses • Parking lots

Slides 22-24

Locations Make sure shelters are accessible & easy to find

Discussion of Locations What locations should be considered? What challenges exist for using these locations? State Agricultural Response Team 23



Slides 25-27






Hurricane	Cats	Dogs	Other
Charley	48	140	5
Frances	87	211	39
Jeanne	64	138	45

Slides 28-30







Slides 31-33



Marion County Completing Arrangements

- Assembling cages
- Setting up registration area
- Lining garbage cans
- Filling litter bins
- Filling dog food barrel



	arion County legistration
Completing forms & instructing owners State Agricultural Response Tourn	33

Slides 34-36







Slides 37-39







Slides 40-42







Slides 43-45

Marion County Lessons Learned What's needed Comfortable bedding is a must! Provide large industrial fans Comforts from home are important




Marion County Lessons Learned Policies & procedures Be ready to restock fast -Don't know when next storm is coming Post rules Post opening & closing times Have in/out sheet for staff & volunteers hours

Slides 46-48

Other Options Temporary day-care facilities Owners returning to disaster area or applying for assistance Foster care Animal owner may be staying in human evacuation shelter or other housing where animals not allowed


Foster Care

- Check homes thoroughly to ensure safety of animals & foster families
- Match pets & families as in pet adoptions
- Keep excellent records so owners & pets can reunite



Specialized Care

- Recruit organizations familiar with large animals & animals with special needs
- Provide care on-site or have animals moved



Slides 49-51


Expanding Involvement Broad involvement is crucial Levels of involvement Core group Support network General public

Expanding Involvement High priority contacts • Animal services • Humane Society • Emergency management • Other animal groups & organizations



Slides 52-54





Security	Owner preparation
Staffing	Problems with
Funding	owners
• Pet owners'	 Supplies
responsibilities	Areas of shelter

Slides 55-57


Worksheet 2 Organizing a Planning Meeting


- When should a planning meeting be held?
- · How can attendance be promoted?
- What other preparation is needed for the meeting?
- What opportunities should be pursued immediately?



Resources

- SART Web site
 - www.flsart.org
- · Animal-related resources
- Emergency management resources
- Ag safety resources
- FEMA training





Slides 58-59



Appendix: Planning Consideration

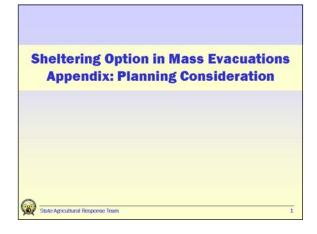
The appendix that follows outlines planning considerations for sheltering in mass evacuations.

The appendix may be used in one of two ways:

- 1. In a second part of this meeting
- 2. In a planning meeting that is held later

State Agricultural Response Team

Appendix Slides 1-3







Appendix Slides 4-6

Funding Issues

- · Staff overtime
- Volunteers housing, equipment & supplies
- Government reimbursement local, state & federal
- Track volunteer & staff hours
- Record expenses



Donation Management Control intake

- of supplies
 Locate off-site storage
- storage facilities for large shipments



A CONTRACTOR	
10111	State Agricultural Response Team
2007	State Agricultural Response Team

Pet Owner Responsibilities



- Conduct pre-disaster training
 - Pets & Disasters: Personal Planning
- Provide crates or cages large enough to stand, sit & turn around
- Supply medications


State Agricultural Response Team

Appendix Slides 7-9



Unprepared Owners

- Owners may arrive without necessary supplies
- Emergency shelter should stockpile basic animal supplies



Problems with Owners

Plan for owners breaking rules:

- · Not providing food & water
- Not confining & controlling pets
- · Not cleaning
- Not letting dogs relieve themselves
- Verbally or physically abusing animals

	State Agricultural Response Team

Appendix Slides 10-12

Dealing with Violations If animal owner violates rules: • In pet-friendly shelter, remove animal to another part of facility or to animal shelter • Have staff provide all care • Deny owners access to animals

• Crates & cages — all sizes • Food — different types • Water — drinking & cleaning • Bowls • Collars, leashes & muzzles • Cat litter/newspapers • Plastic sheets • Paper towels

Supplies Continued • First aid kits -Human & pet • Office supplies & paperwork • ID tags • Transport carts • Waste disposal bags • Blankets, towels & sheets • Communication devices • Cleaners & disinfectants

Appendix Slides 13-15

Areas of Shelter • Animal intake & registration • Animal housing — separate by species • Isolation — sick, injured, stressed & aggressive

Areas of Shelter Vet care & first aid Food prep Food storage by species Dog relief area with tile or other hard surface & drain

Areas of Pet-Only Shelter Equipment storage — extra leashes, bowls & crates Animal visitation — quiet area Animal exercise Hall indoors Outdoors, if weather permits State Agricultural Response Team

Resources

For a complete listing of SART Training AMterials, visit the Florida SART Web stie: <www.flsart.org>.

The following is a source of additional information about the subjects and agencies mentioned in this module.

Florida Department of Community Affairs, Division of Emergency Management Emergency Response Team http://www.floridadisaster.org

Resources directly related to animals and disasters include:

American Red Cross

http://www.redcross.org/services/

Topics include Pets and Disaster — Be Prepared, First Aid for Pets and Barnyard Animal Rescue Plan.

Animal Management in Disasters, Sebastian E. Heath, Mosby, 11830 Westline Industrial Drive, St. Louis, MO 64164. Available through many Internet booksellers.

Missing Pet Network http://www.missingpet.net>

Triumph Over Tragedy, Disaster Handbook Video Series: Helping Four-Legged Friends Survive the Storm (18 minutes).

The video can be viewed in its entirety at the National Ag Safety Database Web site, http://www.cdc.gov/nasd/.

Humane Society of the United States Disaster Center

http://www.hsus.org/ace/18730>

Links include Disaster Preparedness Brochures, Disaster Preparedness for Pets, Disaster Preparedness for Horses and HSUS Disaster Planning Manual for Animals.

Laura Bevan, director, The Humane Society of the United States Southeast Regional Office, 1624 Metropolitan Circle, Suite B, Tallahassee, FL 32308, (850) 386-3435, Ibevan@hsus.org

The National Ag Safety Database has articles on handling horses and livestock safely. Go to "animals" under "Locate by Topics" at http://www.cdc.gov/nasd/>.

Hawkins Guide on Equine Emergencies and Horse Trailering on the Road Blue Green Publishing Co., PO Box 1255, Southern Pines, NC 28388

Equine Trailer Rescue video, Horse Park of New Jersey, PO Box 548, Allentown, N.J. 08501

Animals in Disasters: Module A, Awareness And Preparedness, IS 10. Access this course at: http://training.fema.gov/EMIWeb/IS/is10.asp.

Animals in Disaster: Module B, Community Planning, IS 11. Access this course at http://training.fema.gov/EMIWeb/IS/is11.asp.

The following are sources of information on emergency management in general.

Federal Emergency Management Agency http://www.fema.gov>

IFAS Disaster Handbook, prepared by the University of Florida's Institute of Food and Agricultural Sciences.

http://disaster.ifas.ufl.edu

Other parts of Triumph Over Tragedy, Disaster Handbook Video Series are:

Surviving the Storm—Coordination, Communication and Cooperation (30 minutes) A Community Response to Managing Post-Disaster Stress (45 minutes)

The entire three-part video series is available at the IFAS Disaster Handbook Web site, http://disaster.ifas.ufl.edu. Go to the Other Disaster Products link. The series also is available at IFAS Publications, PO Box 110011, Gainesville, FL 32611, (800) 226-1764.

Extension Disaster Education Network (EDEN) http://www.agctr.lsu.edu/eden/

Occupational Safety & Health Administration's (OSHA) Emergency Preparedness and Response Page

http://www.osha.gov/SLTC/emergencypreparedness/index.html

Other resources related to agricultural safety are listed below.

National Agricultural Safety Database (NASD) http://www.cdc.gov/nasd>

Florida AgSafe network http://www.flagsafe.ufl.edu/

Online training courses from FEMA's Emergency Management Institute (EMI) are available at no cost at http://training.fema.gov. CEU certificates are available.

Introduction to CERT (Community Emergency Response Teams), IS-317. It provides background information on the concept of community members being able to work together during a disaster.

Access this course at: http://training.fema.gov/EMIWeb/IS/is317.asp.

Basic Incident Command System, IS-195. Access this course at: http://training.fema.gov/EMIWeb/IS/is195.asp.

Livestock in Disasters, IS-111. Access this course at: http://training.fema.gov/EMIWeb/IS/is111.asp.

Other courses that might be useful with this module include:

Emergency Preparedness, IS-2. Access this course at: http://training.fema.gov/EMIWeb/IS/ is 2.asp>.

State Disaster Management (IS-208). Access this course at: http://training.fema.gov/EMIWeb/IS/is208.asp.

The EOC's Role in Community Preparedness, Response and Recovery Activities (IS-275). Access this course at: http://training.fema.gov/EMIWeb/IS/is275.asp.

The Role of Voluntary Agencies in Emergency Management (IS-288). Access this course at: http://training.fema.gov/EMIWeb/IS/is288.asp.

Disaster Basics (IS-292). Access this course at: http://training.fema.gov/EMIWeb/IS/is292.asp.

A listing of all the IS courses offered by FEMA can be found at: http://training.fema.gov/EMIWEB/IS/crslist.asp.